# ED HIGH BAY For High Temp Application





Vibration




80C / 176F Operating Temp



5 Years Warranty



E-LITE semicon





# High Temperature Heavy Duty



Designed for operation in an environment with ambient temperature up to 80°C/176°F, The low-profile, rugged Edge fixture is a worry-free, low maintenance lamp for maximum reliability, durability and shock, vibration and vandalism resistance, even in the harshest environment.



Mitt

Chemical Industry


Edge series high temperature LED High Bay sets the industry standard with energy efficiency and durability for the longest-lasting performance in high ambient temperature industrial applications including Manufacturing, Power Generation, Water and Wastewater, Pulp and Paper, Metals and Mining, Chemical and Petrochemical and Oil and Gas.

E-LITE semicon / Hello@elitesemicon.com / www.elitesemicon.com





Oil and Gas Industry



## **PRODUCT FEATURES**







IP66 for wet location & IK10 impact resistant for the harshest environment.





Hanging ring or universal bracket for any types of installation, both indoor and outdoor.



E-LITE semicon / Hello@elitesemicon.com / www.elitesemicon.com

Excellent thermal management system ensures stable operation at 80°C ambient temp.

Long lasting performance L70>100,000 hours.

3G or 5G vibration rated for the most challenging applications.

15 types of optic lens at choice.



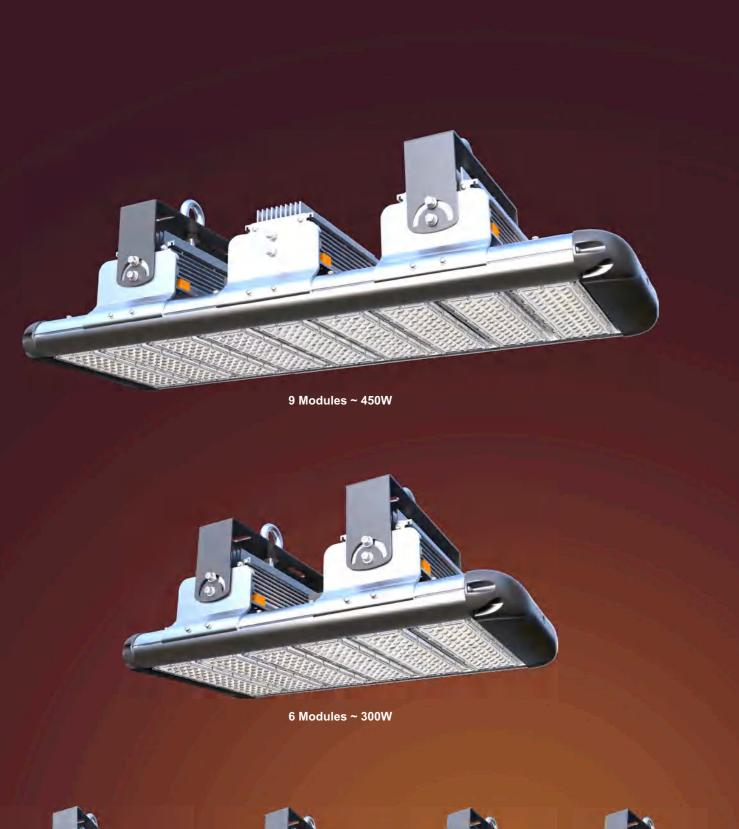
## PERFORMANCE

LED Chip & CRI	Philips Lumileds / RA>70
Input Voltage	100-277VAC /200-480 VAC
ССТ	4500~5500K (2500~5500K Optional)
Beam Angle	20°/30°/50°/90°/110°/150°/30x100°/60x100° 130x70°/70x135°/75x145°/60x150°/73x133°
IP & IK	IP66 / IK10
Driver Brand	Meanwell-HLG / Meanwell-HVG
Power Factor	0.95 minimum
THD	20%Max
Housing	Aluminum Alloy
Work Temp	-40 to 80°C (-40 to 176°F)
Mount Option	Standard U Bracket(Hang Ring)
Warranty	5 Years Warranty



E-LITE semicon / Hello@elitesemicon.com / www.elitesemicon.com







4 Modules ~ 200W





1 Module ~ 50W

# **SPECIFICATIONS**

Model	Power	Efficacy(IES)	Total Lumen	Dimension	Net Weight
EO-ED-50UT	50W	140LPW	7,000lm	273x366x245mm	5.2kg/11.5lbs
EO-ED-100UT	100W	140LPW	14,000lm	308x366x245mm	7.8kg/17.2lbs
EO-ED-150UT	150W	140LPW	21,000lm	402x366x245mm	9.3kg/20.5lbs
EO-ED-200UT	200W	140LPW	28,000lm	496x366x245mm	10.7kg/23.6lbs
EO-ED-300UT	300W	140LPW	42,000lm	684x366x245mm	16.5kg/36.4lbs
EO-ED-450UT	450W	140LPW	63,000lm	966x366x245mm	28.0kg/61.7lbs

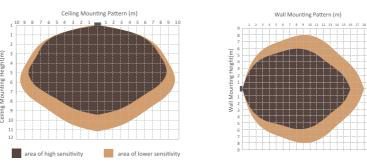
#### Microwave Sensor & Dimmer Option



Technical Data	
Operating voltage	120-277V
Switched power	Max.capacitive
Detection area	10/50/75/100
Hold time	5S/30S/1min/
Standby period	0s/10s/1min/5
Standby dimming level	10%/20%/30%
Daylight threshold	2~50lux dayli
Operating temperature	-35°C ~ +70°C
IP rating	IP20, IP65(mo

#### ve load: 800W @277V, 400W@120V 0%, can be customized /5min/10min/20min/30min, can be custo /5min/10min/30min/1h/+∞can be custor %/50% can be customized ight/twilight/darkness, can be customize ounting in Hytronik special box)

#### **Detection Pattern**



E-LITE semicon / Hello@elitesemicon.com / www.elitesemicon.com

3 Modules ~ 150W

2 Modules ~ 100W

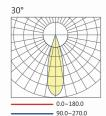


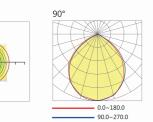
	Standby power	approx. 0.5W
	Warm time	20s
	Sensor principle	Microwave motion detector
omized	Microwave frequency	5.8GHz+/-75MHz
omized	Microwave power	<0.2mw
	Detection range	Max. (фхН):18m x 10m
ed	Detection angle	30° ~ 150°
	Mounting height	Max.10m
	Certificate	ETL, FCC



# **PHOTOMETRICS**

#### Round Light Spot



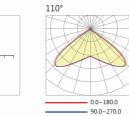


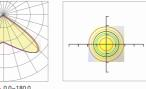
100 x 150°

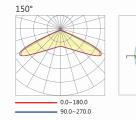
75 x 145°

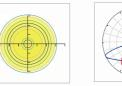
0.0~180.0

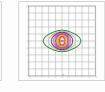
0.0~180.0






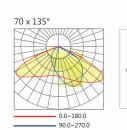


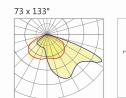




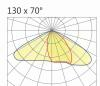


#### Rectangular Light Spot

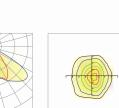


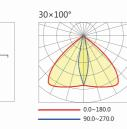




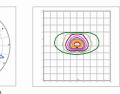


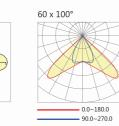
0.0~180.0 90.0~270.0





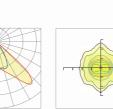
60 x 155°

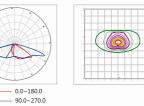




0.0~180.0

60 x 150°









## **INSTALLATION**

For high performance and long term reliability, the light should be installed in free air.

#### Hanging Ring Mount

1. Tighten the NUT attached to the hanging ring to ensure the hanging ring is securely connected to the light fixture.

2. Hang the ring to the field supplied by the mounting hook or chain.

3. Wiring.(Connect supply wires to luminaire wire leads per the wiring diagram using methods that comply with all applicable codes.)

#### **Universal Bracket**

1. Rotate the bracket to the desired angle and tighten screw to lock it.

2. Bolt the universal mounting bracket to the field mounting point. Bolt the center point before the two side points. Tighten the bolts to wrench tight.

3. Wiring.(Connect supply wires to luminaire wire leads per the wiring diagram using methods that comply with all applicable codes.)



Hanging Ring



360° Heavy Duty U Bracket



180° U Bracket



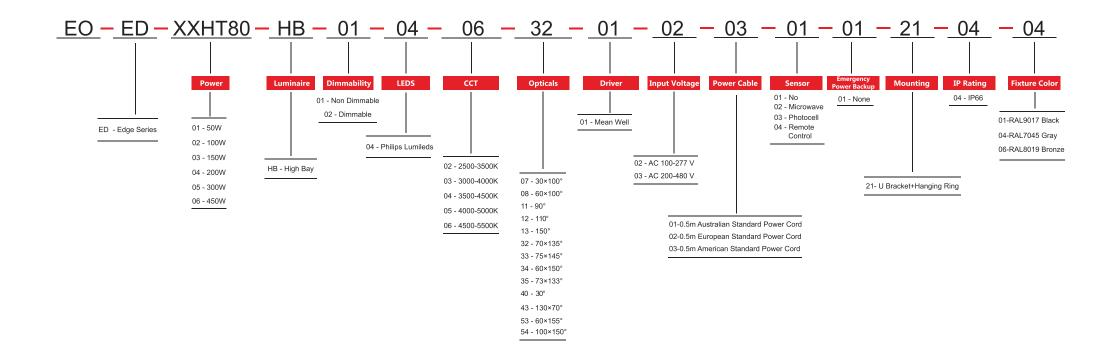
360° Heavy Duty U Bracket + Slip Fitter





### ORDERING INFORMATION

semicon





E-Lite Semiconductor Co., Ltd. Headquarter & Factory Website: http://www.elitesemicon.com