

NBB LED Bollard

Project Details	PROJECT

Outdoor Fixture

Project Details	PROJECT	
	DATE	
	TYPE	
	PREPARER	



The NBB Bollard is the LED alternative to traditional bollard lighting, which illuminates walkways, entrance ways, drives and other small-area lighting applications where low mounting heights are desirable. Details at the top of the fixtures, add an architectural feel to the design, making this light great for customers looking for safety and style. The luminaire comes standard with a bolt mounting kit.

SPECIFICATIONS Product Features

Construction

- Die-Cast Aluminum housing Anti-static powder coat •
- •
- IP65 Rating •
- Polycarbonate Lens •
- Superior thermal management •

PERFORMANCE Summary

100-277V
50/60 Hz
24W, (24W-19W-14W Selectable)
125 lm/W
>70
3000K, 4000K, 5000K (CCT Selectable)
50,000 hrs
IP65
>0.9
DLC, CE, RoHS, UL, FCC
-40°F - 113°F
Bridgelux 2835
4KV
IK10

Controls & Dimming Standard Bolt Mounting Kit 0-10 Volt Dimming ٠

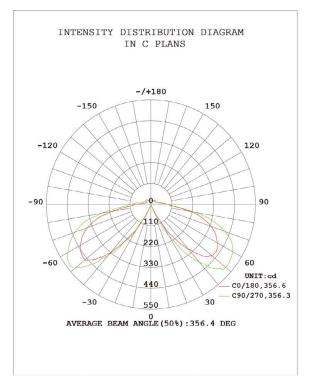
Installation & Mounting

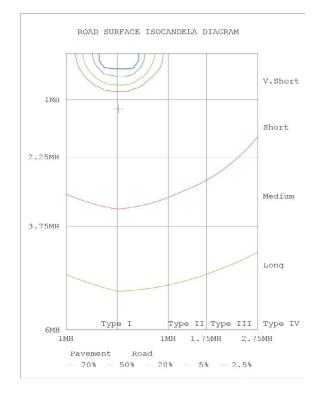
•

Built in Photocell



PHOTOMETRICS





PERFORMANCE Data

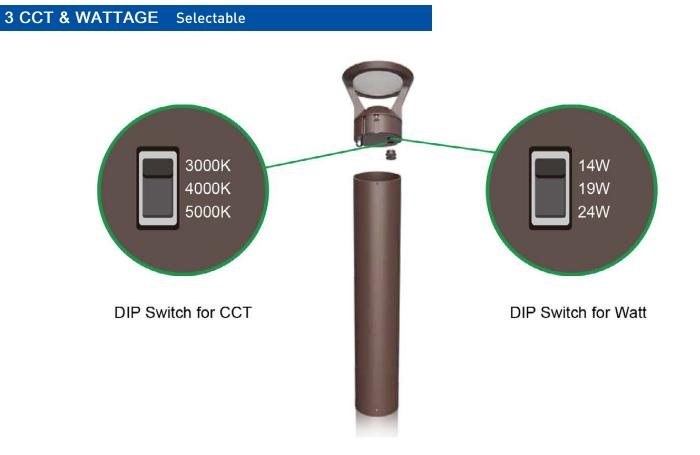
MODEL	WATTAGE(Tunable)	CCT (Tunable)	LUMEN	EFFICACY (Im/W)	VOLTAGE
NBB-14W	14watt	3000K, 4000K, 5000K	1,750lm	125 lm/W	100-277vac
NBB-19W	19watt	3000K, 4000K, 5000K	2,300m	125 lm/W	100-277vac
NBB-24W	24watt	3000K, 4000K, 5000K	3,000lm	125 lm/W	100-277vac

ORDER Data				Sample:	NBB-24W
SERIES	WATTAGE	ССТ	VOLTAGE	OPTICS	FINISH*
NBB	14W-19W-24W	30 = 3000K 40 = 4000K 50 = 5000K	V = 100-277V	Τ5	BLANK = Bronze SIL = Silver WHT = White

* contact the Nebulite sales team for turnaround time and pricing on finish color customizations

OPTIONS	5
EM	Emergency Backup (4W 90Mins)





DIMENSIONS

